



# RideTandem Rider App for Students (purchasing)

Callywith College has partnered with Stagecoach South West and RideTandem to provide student transport services and ticketing technology. Passes will be available for purchase from 6 June 2025 for 2025/2026. If a bursary has been approved, the discount will be applied automatically based on your Student ID number.

Please download the RideTandem Rider app from the App Store or Google Play Store.

#### Create an account



Add your mobile number, you'll receive a verification code



Tap in or paste the verification code



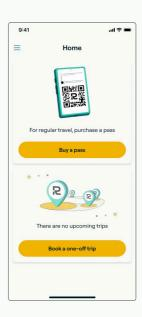
Add your selected route code from this list



Select the passenger role



Enter your details, ensuring you enter your Student ID correctly



Once you've created your account, you'll see your Home screen

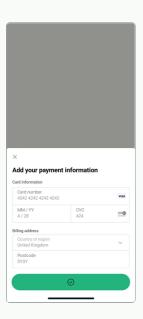




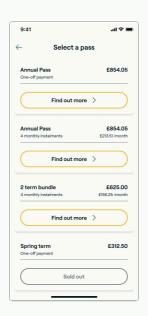
### Buy a pass



From the Home screen, tap Buy a pass



Securely add your payment details: all major debit and credit cards are accepted



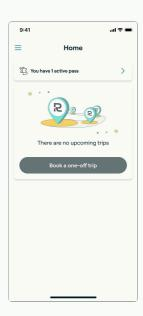
Scroll to find your preferred pass, then tap on Find out more



When successful, you will see a confirmation that your payment has been made/ scheduled



Review your selected pass details - to proceed, tap Purchase pass



You'll be able to see and access your active pass from the Home screen





#### Add recurring bookings

To use your pass, you'll need to make bookings. Adding recurring bookings allows you to select your regular pickup stop and return time once, and have bookings automatically generated throughout the duration of your pass.



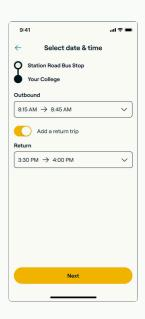
From the Menu, tap Bookings, then tap Manage recurring bookings



Tap Add recurring bookings

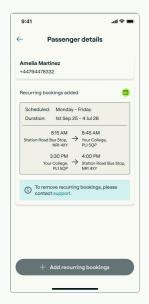


Select a pickup stop from the drop-down menu or map

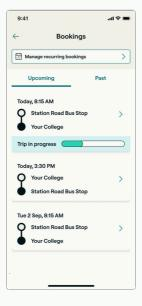


Select a return time

## Track your bookings and use your pass



Your recurring bookings will generate regularly



Tap your Upcoming booking...



... to access your QR code for the driver to scan on boarding